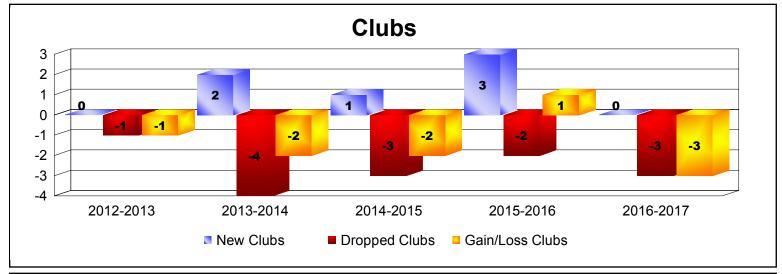
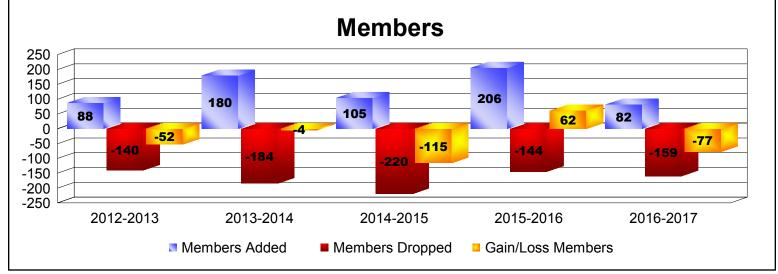
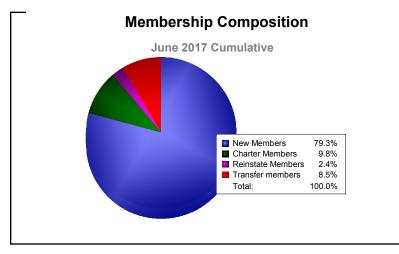
District 34 B

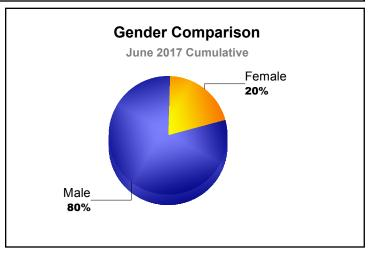
As of June 2017 Cumulative

Year	New Clubs	Dropped Clubs	Gain/ Loss Clubs	New Members	Charter Members	Reinstate Members	Transfer Members	Total Member Added	Total Members Dropped	Gain/ Loss Members
2012-2013	0	-1	-1	83	0	2	3	88	-140	-52
2013-2014	2	-4	-2	101	46	5	28	180	-184	-4
2014-2015	1	-3	-2	74	29	0	2	105	-220	-115
2015-2016	3	-2	1	102	89	12	3	206	-144	62
2016-2017	0	-3	-3	65	8	2	7	82	-159	-77
Average	1	-3	-1	85	34	4	9	132	-169	-37









MBR0065 Page 1 of 1 7/21/2017 12:53:39PM